# Shenzhen chengtai electronic and technology Portable Wireless Speaker User Manual

## **Manualsum**, simplified manuals

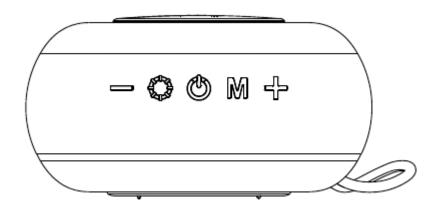
### Table of Contents

- Shenzhen chengtai electronic and technology Portable Wireless Speaker User Manual
  - PRODUCT SPECIFICATIONS:
  - PRODUCT FEATURE:
  - KEY AND SLOT FUNCTION:

## Shenzhen chengtai electronic and technology Portable Wireless Speaker User Manual

Shenzhen chengtai electronic and technology Portable Wireless Speaker User Manual

FCC id: 2A86Y-TG-411



### **PRODUCT SPECIFICATIONS:**

• Wireless: V5.3

Support: L2CAP/A2DP/AVCTP, can receive AUDIO signal and control the AUDIO device.


Support HSP//HFP(Handsfree profile), with HANDS-FREE functions.

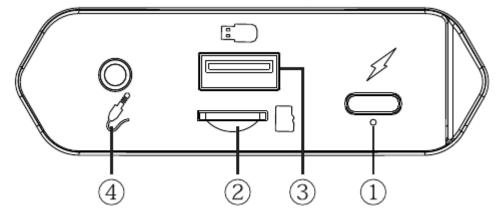
- Working distance:10M
- SNR: =90db
- Battery: 3.7V about 2400mAh
- Normal volume playing time: about 4H
- Speaker driver: ¢45mm»\*2
- Speaker Power: 4Q/8W \* 2
- Frequency response:120Hz-20KHz
- Unit size: 135+136+71.3mm
- Unit weight: about 561g (not includ accessories)
- Charging:5V/1.8A
- Charging time:about 2.5H

### **PRODUCT FEATURE:**

- 1. International advanced wireless chip and circuit design techniques, support wireless devices.
- 2. With FM function, can search radio station broadcast automatically.
- 3. With Hi-Fi speaker, to make sure the clear and bright sound.
- 4. Support Micro SD card and USB card, play MP3 format audio.
- 5. The wireless working distance is 10 meters.
- 6. With AUX line in, can directly connect the outside devices, for example, tablet PC/TV/cell phones.
- 7. It will close automatically after 30 mins if disconnect Wireless.
- 8. A variety of flashing LED lights with different colors, color lights flash follow the melody.
- 9. Support TWS.

### **KEY AND SLOT FUNCTION:**





- 1. DC 5V slot: Use the standard type-c USB charging cable for power charging.
- 2. TF slot: It can decode and play MP3 format audio when put TF card into the slot, Support playing lossless music.
- 3. USB slot: It can decode and play MP3 format audio when put the USB card into the slot, Support playing lossless music.
- 4. AUX line in slot: Use the Mini 3.5 head input through outside devices.
- 5. Power switch: Press long for power on /power off. When play music, (USB card/TF card/Wireless/Line in), short press for "play/pause". In FM mode, press short to search station automatically, press again to stop searching. Under wireless mode with mobile paired, when call coming, press short to answer a call hands-free, press again to hand up, press twice to ring up a call.
- 6. When play music, press short for next song, long press to turn up the volume.
- 7. When play music, Press short for last song, long press to turn down the volume.
- 8. Press short for option of the LED flashing light ,press long to close the LED light .
- 9. Short press to switch model (TF Card/ USB Card/ Wireless/line in/FM).

**TWS:** Keep the two speaker under Wireless mode without pairing, press the "M" key for 2-3 seconds either of the speaker until hear a hint, now it is TWS mode . Press the "M" key for 3 seconds either of the speaker to stop TWS after disconnect wireless.

### NOTE:

- In the FM mode, Please pull out the antenna to get better FM radio signal.
- If this speaker crash during use, you can press and hold the power button for 8 seconds to reset and shut down.
- USB /TF card pls use FAT32 format.