# Shenzhen Haitao SCI&Tech Wireless fast charge User Manual

## Manualsum, simplified manuals

#### Table of Contents

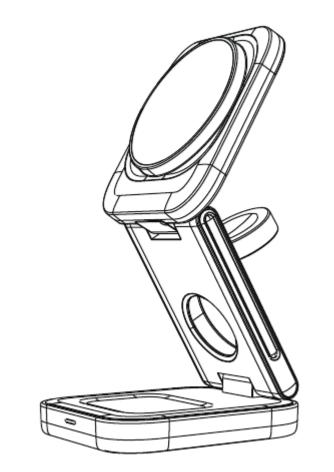
- Shenzhen Haitao SCI&Tech Wireless fast charge User Manual
  - Product Introduction
  - Product Outline
  - Applicable Devices
  - Instructions
  - Specifications
  - Standard Accessories
  - Attention

## Shenzhen Haitao SCI&Tech Wireless fast charge User Manual

Shenzhen Haitao SCI&Tech Wireless fast charge User Manual

FCC id: 2A4PS-Z-28

#### MULTIFUNCTIONAL WIRELESS CHARGER

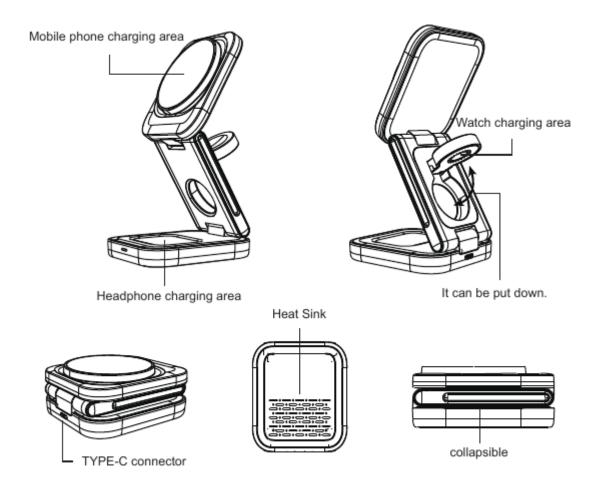




#### **Product Introduction**

Thanks for purchasing our products 3 in 1 wireless charging stand. It adopts high-end quick charge QC with its luxury and compact design, it can be compatible with any mobile phones with QI standard. it can perfectly compatible with Sam sung, Apple fast charge wireless function.to save more time effectively and improve your charging experience.

## **Product Outline**



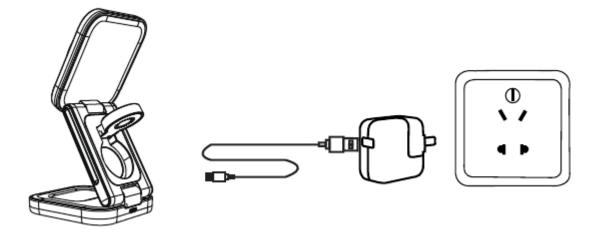
#### **Applicable Devices**

- 1. Devices with built-in quick charge/normal charge wireless receiver.
- 2. Devices with outer-face wireless charging receiver.
- 3. Devices with wireless charging receiver in its protection case .

Note: All devices must be Qi standard.

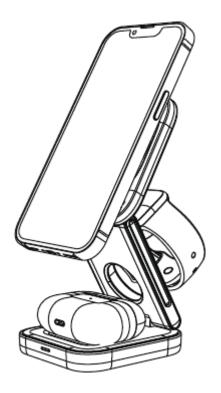
#### Instructions

1. Use the power adapter to connect the wireless charger to the AC power supply, turn on the wireless charger, and turn off the blue light after blinking for 3 times, and enter the standby mode.



2.Place your device vertically or horizontally in the center of the Wireless Changer until your device begins to charge.

3. The standby light is off, the phone is blue when charging, the headset and the phone are blue when they are together, the watch needs to look at the watch itself when charging, (Note: if the watch has no electricity, the charge will be slower, it is recommended that the watch be charged when it is close to 10%, no electricity, the charge will be slower, may need to wait for 1 hour, need to be patient!)



#### **Specifications**

- Model No.: 2-28
- Input power : 27W (MAX)
- Package Size: 71x71x25mm
- Input voltage: 5V/3A 9V/3A
- Output power: 15W/10W/7.5WISW

**Manualsum** 

• Charging efficiency: 70%-80%

#### **Standard Accessories**

- 1\* Multifunctional Wireless Charger
- 1\* User Manual
- 1\* USB Cable

#### Attention

- 1. Please keep the charger away from water or other liquid
- 2. If you need to clean the charger, please make sure it is power off.
- 3. Using Environment temperature remain 145°C degree.